Pro G Series



Large-venue projectors with uncompromising image quality.



Pro G7000W/NL | Pro G7100/NL | Pro G7200W/NL | Pro G7400U/NL | Pro G7500U/NL | Pro G7805/NL | Pro G7905U/NL



Sales: 1300 88 11 79

Premium large-venue projectors from Epson.



Uncompromising Image Quality

3x Higher Color Brightness with Epson¹

Brilliant image quality requires high color brightness (color light output), and Epson® 3LCD projectors have 3x Higher Color Brightness than leading 1-chip DLP projectors¹.

One brightness measurement (lumens) is not enough.

A projector's specification needs to show both high color brightness and high white brightness. If color brightness is lower than white brightness, images may be dark, dull and lose detail. If not provided, be sure to ask for a projector's color brightness specification.

EPSON



High color brightness and high white brightness

COMPETITOR



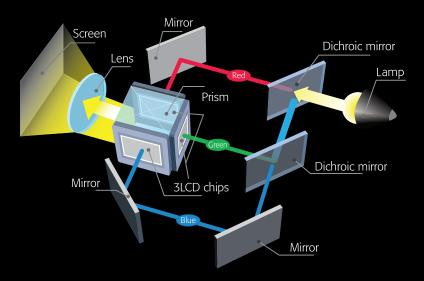
Color brightness significantly lower than white brightness

3LCD, the #1 projection technology in the world, has:

- Both high color brightness and high white brightness
- 3 chips for up to 3x Higher Color Brightness² than DLP projectors
- 25% lower power consumption for lower energy costs³
- 25 years of road-tested reliability







Actual photographs of projected images from an identical signal source. Price, resolution and white brightness are similar for both projectors (Epson 3LCD and 1-chip DLP competitor). Both projectors are set to their brightest mode.

4K Enhancement Technology

Revolutionary 4K Enhancement Technology⁴ accepts 4K input, allowing viewers to experience the most intricate details. This feature also enhances the 1080p signal for output that surpasses Full HD image quality, without visible stair-stepping or pixel gaps. From tiny text to the smallest architectural feature, you'll see every incredible detail.

Available on select models.




4K Enhancement Technology Off



4K Enhancement Technology On

Pixel Scaling

This feature shifts each pixel diagonally by 0.5 pixels to double the resolution from 2.3 million to 4.6 million pixels.



Advanced Edge Blending



Built-in Edge Blending technology is ideal for using multiple projectors to overlap images and project seamless, multi-screen, panoramic images — even on a curved surface, the ceiling, or the floor. Perfect for art galleries, digital signage and staging, this feature ensures uniform, seamless projection, with no bright spots where the overlap occurs.

Projection Mapping



Transform practically any object or setting into a dynamic visual display. From cars to landscapes to entire exteriors, there is almost no limit to the applications made possible by Projection Mapping — every surface can become a screen.

7

Reliable 24/7 Operation



Designed to operate 24/7, the Pro G Series is ideal for applications that require continuous projection. Delivering uniform brightness and exceptional, consistent image quality — 24/7/365 — Pro G Series projectors are an excellent choice for command centers, museums, storefronts and hotel lobbies, as well as digital signage in malls, airports, convention centers and more.

Outstanding Support — with Free Next-Business-Day Replacement Pro G Series projectors are backed by one of the world's finest customer care programs, including a limited warranty of 20,000 hours of usage or 3 years, whichever comes first, plus toll-free support. (Free Next-Business-Day replacement⁵ to the U.S. or Canada. Arrives with a postage-paid return shipping label.)

Flexible Projection

360-degree projection

Take advantage of every surface in the room. Pro G Series projectors can be rotated 360 degrees in any direction for off-axis positioning flexibility, making them ideal for a range of applications including simulators, digital signage and command centers. Project images on the ceiling, on the floor, or as part of a rear projection system. Epson technology keeps the projector running without compromising performance.



Portrait Mode

A creative solution for window advertisements, fashion shows, live performances and virtually any setting requiring projection onto tall, vertical screens or surfaces, Portrait Mode enables you to install the projector on its side for displaying digital signage, screening images or projecting video with portrait orientation. (Lamp life is reduced in Portrait Mode.)



Corner-wall Projection



Project on horizontal or vertical walls to create impressive, out-of-the-box experiences. You can also choose to use Edge Blending and Corner-wall Projection at the same time.

Rental and Staging



Epson Pro G Series projectors were designed with the installer in mind, featuring:

- 10 optional motorized lenses with lens position memory
- An electrostatic filter to prevent dust particles from entering the projector
- A wide array of connectivity including HDBaseT[™], DVI and HDMI[®]
- Flexible installation, including 360-degree projection and Portrait Mode

Wide Portfolio of Powered Lens Options

Total of 10 Lenses to Choose From

The Pro G Series offers increased installation flexibility with a total of 10 optional lenses that allow users to choose the motorized lens most suited for their environment. Choose from a variety of ranges including ultra short-throw, short-throw, middle-throw and long-throw lenses. A tool-free, quick-release lever enables fast, easy lens exchange.

For details, visit epson.com/largevenue

Powered Lens Shift

Epson's advanced projection technology enables a wide range of lens shift capabilities for extraordinary installation flexibility. Pro G Series projectors feature an incredible range of up to \pm 67 percent on the vertical axis and up to \pm 30 percent on the horizontal axis (depending on the lens). Users can easily operate the lens shift functions using the remote control, the projector control panel, or control commands.



Lens Position Memory

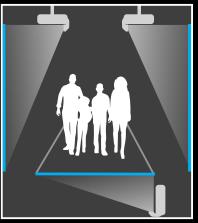
Powered lens memory means users can preset up to 10 positions for zoom, focus, lens shift and projection size for instant switching between installations. With the push of a button, recall the position of your previous installation for fast, efficient setup.

	Part		Throw Ratio Range										
Lens	Number	Wide – Tele	1.	.0 2	.0 3	.0 4	.0 5	.0 6	.0 7	.0 8	.0 9	.0 10	.0
Ultra short	V12H004X01	0.35											
Short #1	V12H004U03	0.65 - 0.78											
Short #2	V12H004U04	0.87 - 1.06											
Wide #1	V12H004W05	1.04 - 1.46											
Wide #2	V12H004W06	1.63 - 2.22											
Middle #1	V12H004M08	1.45 - 2.32											
Middle #2	V12H004M09	2.15 - 3.49				<u>'</u>							
Middle #3	V12H004M10	3.31 - 5.07						Ì					
Middle #4	V12H004M11	4.84 - 7.39											
Long	V12H004L08	7.20 - 10.12									,		

Ultra Short-throw Lens

Transform your Pro G Series projector into an ultra short-throw projector. Featuring a 0.35 throw ratio and minimal offset, this lens allows you to install the projector just inches from the screen or wall and still get large, clear, crisp projection. It's an ideal solution for installation in narrow spaces and rear-projection applications. Plus, lens shift and zoom give you even more flexibility when you need it.





Front projection from above and rear projection from below the floor surface create an immersive experience.





Project from above or below for a dynamic window display.

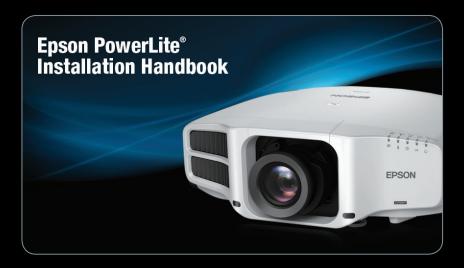


Installation Tools

Epson knows that choosing, installing and using a projection device correctly is very important. We have collected helpful tips and resources to make the process easier. For additional information on documentation and installation tools, visit **epson.com/largevenue**

Online Installation Handbook

Find a step-by-step guide to help with the most challenging installation situations at **epson.com/installhandbook**



- Throw distance calculations
- CAD drawings
- Mounting information
- Connectivity information
- RS-232 control codes

- Remote control information
- Environmental requirements
- Maintenance information
- Optional accessories

Throw Distance Calculator

To determine which projector is right for your room size, use the throw distance calculator at

epson.com/distancecalculator-LV



You can interactively change the following attributes and find the right projector solution for your application:

- Projector model
- Lens type
- Lens shift
- Projection distance
- Screen size
- Screen positioning on the wall
- Aspect ratio

For BIM content, go to seek.autodesk.com/epson

Setting Cloning

Copy the menu settings from one projector to one or more other projectors of the same model. This allows for quick duplication of projector menu settings in a batch setup operation. (Does not copy network settings.)




Firmware Updates

Perform firmware updates via:

- USB connection from a PC
- Over the network
- Cloning copy settings (user logo, brightness, etc.)
 between installations

Convenient Test Patterns

Make sure your presentation is set up correctly before you begin. The Pro G Series features nine test patterns including linearity, color reproduction, bleeding and tone production. It even detects distortion.



Seamless Integration Tools

Compatible with Leading Control Systems

Pro G Series projectors are compatible with Crestron® RoomView®, AMX®, Extron® XTP® and Control4® Simple Device Discovery Protocol (SDDP) to ensure easy integration with existing systems.





Emulation Mode

Easily integrate your Epson Pro G Series projector into existing networked projection control systems using Emulation Mode, which allows the projector to accept Sony®, Panasonic®, Mitsubishi® and NEC® codes6. Simply install the projector and choose the control set that you want the projector to emulate. This convenient feature reduces installation time and cost, as installers do not have to reprogram the system with Epson codes.



Advanced Connectivity

HDBaseT and Diverse Connectivity

Connect with virtually any system — Pro G Series projectors include HDBaseT, HDMI, DVI-D, VGA, BNC and LAN inputs. Cutting-edge HDBaseT technology simplifies installation with just one CAT-5/6 cable carrying Full HD video, audio, network and control commands.

And, its 328-foot cable length accommodates large venues. There's no need for additional cables, signal repeaters or added labor.





Optional HDBaseT Transmitter

For your convenience, Epson offers an optional HDBaseT transmitter box as a companion piece to the Pro G Series. Three inputs are featured for easy installation: HDMI, LAN and RS-232 to output into a CAT-5/6 cable.



HDCP 2.2 Support Over HDMI and HDBaseT

Pro G Series projectors support HDCP 2.2, the latest security protocol, designed to create an encrypted, secure connection between a source and a display.

Split Screen

Use the Split Screen⁷ feature to simultaneously project two images (video or still) side-by-side from two different sources. Choose from three layout options: 50-50 percent split screen; with the main image on the left; or with the main image on the right. You can swap the images, choose the source for the audio and even display closed captioning if the signal includes it.







Wireless Connectivity

Wirelessly connect — you can either connect to a wireless network (infrastructure) or to an ad hoc (peer-to-peer) wireless computer. Optional wireless module sold separately.

Management and Control



Epson EasyMP® Monitor tool

If you are searching for a solution that gives you control over your time, Epson network projectors with EasyMP Monitor capabilities can help. Epson network projectors contain built-in remote access, with no licensing fees added, to Epson Monitor software. These features also give you added control, and the ability to troubleshoot and monitor all Epson network projectors from any computer over a wired or wireless Ethernet network.

Additional features to assist administrators/help desk:

- Remote access and control through the network
- Remote monitoring of up to 1,024 Epson networked projectors
- View status, including input sources, power on/off, lamp life hours and more
- Preventative maintenance features including temperature levels and error alerts
- Schedule filter and lamp timer settings
- Email notification (SMTP) to send alerts to your handheld device
- Enterprise SNMP plug-in available

Network Projection — Content Over IP

Use EasyMP Network Projection to display your computer screen through the projector, via a network, for effective meetings, presentations and digital signage applications. You can use either wired or high-security wireless LAN connections and project the same or up to four different images on up to four projectors, or display a panoramic image.

Full Networkability

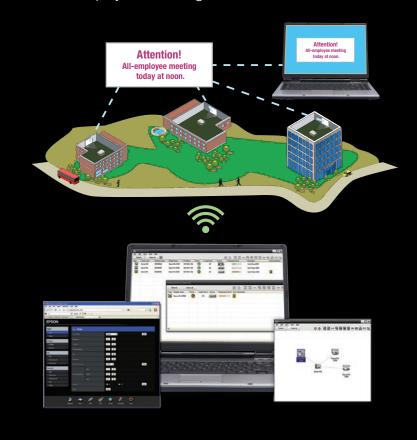
Epson network projectors can also be accessed from your browser via an internal webpage. Whether you assign a static IP address or enable DHCP, the projector becomes accessible once it's integrated in your network. The internal webpage lets you

control items such as network configuration, projector settings and email alerts.



Message Broadcasting

This innovative feature enables you to broadcast customized images/alerts over the network for announcements or instructions. Messages can be sent to up to 1,024 projectors simultaneously and will overwrite the current screen content if the projector is being used, unless this function is disabled by the presenter. If the projector is off, Message Broadcasting will turn the projector on and then display the message.



Multi-PC Projection with Moderator

Epson's Multi-PC Projection with Moderator software⁸ allows you to simultaneously display up to four devices on the screen over the network (wired or wireless), with even more users connected to the same projector on Standby Mode. The moderator, from a PC or Mac[®], can drag and drop participants into or out of the four quadrants and control which device screens to display.

- Connect up to 50 Windows® and Mac devices, or iOS® and Android™ devices running the Epson iProjection™ App®
- Encourage and control collaboration; it's perfect for comparing ideas and content side by side



All projected

Product Specifications

Model	Pro G7000W/NL	Pro G7100/NL	Pro G7200W/NL	Pro G7400U/NL				
Product Code	V11H752020	V11H754020	V11H751020	V11H762020				
Replacement Lamp Code	V13H010L93	V13H010L93	V13H010L93	V13H010L93				
Road Service Warranty	Limited warranty of 20,000 hours of usage or 3 years, whichever comes first (90-day lamp warranty), plus toll-free support.							
Free Next-Business-Day Replacement ⁵	Yes, ships to the U.S. and Canada. Arrives with a postage-paid return shipping label.							
Basics		7 1						
Color Brightness (Color Light Output) ¹⁰	6,500 lumens	6,500 lumens	7,500 lumens	5,500 lumens				
White Brightness (White Light Output) ¹⁰	6,500 lumens	6,500 lumens	7,500 lumens	5,500 lumens				
Native Resolution	WXGA	XGA	WXGA	WUXGA with 4K Enhancement ⁴				
Contrast Ratio	Up to 50,000:1	Up to 50,000:1	Up to 50,000:1	Up to 50,000:1				
Zoom Lens (Ratio)	1.0 – 1.6x Optical	1.0 – 1.6x Optical	1.0 – 1.6x Optical	1.0 – 1.6x Optical				
Power Consumption (Normal/ECO)	540 W/498 W	540 W/498 W	601 W/498 W	601 W/498 W				
Built-in Speaker	10 W Mono	10 W Mono	10 W Mono	10 W Mono				
Split Screen ⁷	Yes	Yes	Yes	Yes				
Edge Blending	Yes	Yes	Yes	Yes				
Scheduling Function	Yes	Yes	Yes	Yes				
LAN Networking & Control								
Wired	RJ-45 (Broadcasting)							
Wireless	Optional (802.11b/g/n)							
Message Broadcasting	Yes							
Multi-PC Projection	Yes							
Device Management Software (Moderator) ⁸	Yes							
Crestron RoomView Enabled	Yes							
Connections								
DVI-D		DVI-D x 1						
HDMI	HDMI x 1							
HDBaseT	HDBaseT x 1							
Analog Connections	5-BNC, VGA x 1							
Audio In	Mini Stereo x 3							
USB 2.0 Connectors	Type B x 1 (For Service Only) Type A x 1 (For Wireless Only)							
Monitor Out	Mini D-sub 15 pin x 1							
Serial Control	Network: RJ-45 x 1, 100 Mbps Serial: RS-232c x 1							
Recommended Accessory 1	HDBaseT Transmitter (V12H547020)							
Recommended Accessory 2	Replacement Air Filter (V13H134A30)							
Recommended Accessory 3	Wireless LAN Module (V12H731P02)							

Model	Pro G7500U/NL	Pro G7805/NL	Pro G7905U/NL			
Product Code	V11H700020	V11H753120	V11H749120			
Replacement Lamp Code	V13H010L93	V13H010L93	V13H010L93			
Road Service Warranty	Limited warranty of 20,000 ho	urs of usage or 3 years, whichever comes first (90-day lamp warranty), plus toll-free support.				
Free Next-Business-Day Replacement ⁵		to the U.S. and Canada. Arrives with a postage-paid return shipp				
Basics						
Color Brightness (Color Light Output)10	6,500 lumens	8,000 lumens	7,000 lumens			
White Brightness (White Light Output)10	6,500 lumens	8,000 lumens	7,000 lumens			
Native Resolution	WUXGA with 4K Enhancement ⁴	XGA	WUXGA with 4K Enhancement⁴			
Contrast Ratio	Up to 50,000:1	Up to 50,000:1	Up to 50,000:1			
Zoom Lens (Ratio)	1.0 – 1.6x Optical	1.0 – 1.6x Optical	1.0 – 1.6x Optical			
Power Consumption (Normal/ECO)	601 W/498 W	601 W/498 W	601 W/498 W			
Built-in Speaker	10 W Mono	10 W Mono	10 W Mono			
Split Screen ⁷	Yes	Yes	Yes			
Edge Blending	Yes	Yes	Yes			
Scheduling Function	Yes	Yes	Yes			
LAN Networking & Control						
Wired	RJ-45 (Broadcasting)					
Wireless	Optional (802.11b/g/n)					
Message Broadcasting	Yes					
Multi-PC Projection	Yes					
Device Management Software (Moderator) ⁸	Yes					
Crestron RoomView Enabled		Yes				
Connections						
DVI-D		DVI-D x 1				
HDMI		HDMI x 1				
HDBaseT		HDBaseT x 1				
Analog Connections		5-BNC, VGA x 1				
Audio In		Mini Stereo x 3				
USB 2.0 Connectors		Type B x 1 (For Service Only) Type A x 1 (For Wireless Only)				
Monitor Out		Mini D-sub 15 pin x 1				
Serial Control	Network: RJ-45 x 1, 100 Mbps Serial: RS-232c x 1					
Recommended Accessory 1		HDBaseT Transmitter (V12H547020)				
Recommended Accessory 2	Replacement Air Filter (V13H134A30)					
Recommended Accessory 3		Wireless LAN Module (V12H731P02)				