Specifications

		NP-UM351W	NP-UM301W	NP-UM361X	NP-UM301X	
Projector type			3 LCI) type		
LCD Panel		0.59 inch LCD with MLA 0.63 inch LCD with MLA				
Resolution*1		1280 x 800 pixels 1024 x 768 pixels				
Lens		Manual Focus F= 1.80, f= 4.78 mm				
Light source (Lamp)	ECO mode	160 W	140 W	160 W	140 W	
	Normal ECO mode	200 W	170 W	200 W	170 W	
	ECO mode off	255 W	235 W	255 W	235 W	
Lamp life*2	ECO mode	6.000 H	8.000 H	6.000 H	8.000 H	
	Normal ECO mode	5.000 H	5,000 H	5.000 H	5,000 H	
	ECO mode off	3,800 H	4,000 H	3,800 H	4,000 H	
Filter life		Same as lamp life				
Image size		58 to 110 inches 61.5 to 116.6 inches				
Light output*3 *4	ECO mode off	3,500 ANSI lumens	3,000 ANSI lumens	3,600 ANSI lumens	3,000 ANSI lumens	
Light output	Normal ECO mode	Approx. 80 % of ECO off	Approx. 75 % of ECO off	Approx. 80 % of ECO off	Approx. 75 % of ECO of	
	FCO mode			% of ECO off	7.pp10.1.10 /0 01 200 0	
Contrast ratio (white		6.000-1	with Iris		with Iris	
			Ip to WUXGA (1920 x 1200) with Advanced AccuBlend			
Scan rate Horizontal		15 kHz to 100 kHz (RGB: 24 kHz or over)				
oounnate	Vertical	50 Hz to 120 Hz				
Keystone correction	Horizontal	Manual:± Max 10 degrees				
	Vertical	Manual:± Max 10 degrees Manual:± Max 10 degrees				
Input terminals	Computer	Manual:± Max 10 degrees Mini D-sub 15 pin x 1				
input terminais	Audio	Stereo mini jack x 1				
	Video	BCA x 1				
	Audio	(L/R) RCA x 1				
	HDMI	HDMI x 2				
	Mic	HDMLX 2 Mini jack x 1				
		Mini Jack X 1 Mini D-sub 15 pin x 1				
Output terminals Audio		Mini D-sub 15 pin x 1 Stereo mini jack x 1				
Wired LAN port		RJ- 45 (10BASE-T / 100BASE-TX) x 1				
Wireless LAN port		Yes (USB type A) D-sub 9 pin x 1				
Control terminals						
USB port (for USB display) Built-in speaker		Type A x 1, (type B x 1)				
•		20 W monaural				
Usage environment	Operational temperature	5 °C to 40 °C, 20 % to 80 % humidity (no condensation)				
	Storage temperature	([ECO MODE] is set automatically to [ON] at 35°C to 40°C) -10 °C to 50 °C, 20 % to 80 % humidity (no condensation)				
Power requirement	Storage temperature	-10 °C to 50 °C, 20 % to 80 % humidity (no condensation) 100 to 240 V AC, 50 Hz / 60 Hz				
Input current		3.8 A to 1.6 A	3.5 A to 1.5 A	3.8 A to 1.6 A	3.5 A to 1.5 A	
Power consumption	ECO mode off	3.8 A to 1.8 A 337 W / 324 W	297 W / 285 W	3.8 A to 1.8 A 337 W / 324 W	297 W / 285 W	
Power consumption (100 to 130 V AC / 200 to 240 V AC)	Normal ECO mode	265 W / 257 W	297 W / 285 W 234 W / 227 W	265 W / 257 W	297 W / 285 W 234 W / 227 W	
	ECO mode	205 W / 257 W 221 W / 214 W	196 W / 190 W	205 W / 257 W 221 W / 214 W	196 W / 190 W	
	Standby (Network)	221 WV / 214 WV			190 W / 190 W	
	Standby (Network) Standby (Normal)	2.1 W / 2.4 W 0.2 W / 0.4 W				
Calorific value (100 - 130 V / 200 - 240 V)		1150 BTU / 1106 BTU 1013 BTU / 973 BTU 1150 BTU / 1106 BTU 1013 BTU / 973 BTU 378 x 160 x 428 mm				
Net dimensions (W x	H X U)					
M/-:		5.01	378 x 112 x 428 mm (no		5.51	
Weight		5.6 kg	5.5 kg	5.6 kg	5.5 kg	
Gross dimensions (W x H x D)		0.01	1	x 491 mm	0.51	
Gross weight		8.6 kg	8.5 kg	8.6 kg	8.5 kg	
Accessories		Power cora, remote co	ntrol, batteries, cable cover, sig Quick setup guide, Importan		anuai / Utility sottware),	

Options

Replacement lamp NP33LP (for UM351W / UM361X) NP32LP (for UM301W / UM301X)



Vall mount kit NP04WK



Table projection unit NP01TK



Interactive unit NP03Wi



vlus pen NP02P



Mouse receiver NP01MR Wireless LAN module NP05LM1-5*



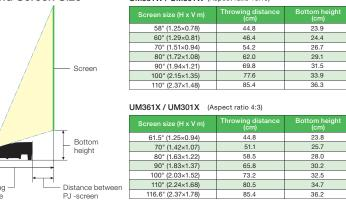
1 : Effective pixels are more than 99.99%.

*2 : The average time span for the brightness of the lamp to be reduced by half; does not refer to the warranty period for the lamp. *3 : This is the light output value (ANSI lumens) when the IPRESETI mode is set to [HIGH-BRIGHT]. If any other mode is selected as the IPRESETI mode, the light output value may drop slightly

4 : Compliant with ISO21118-2005

Throw Distance

and Screen Size UM351W / UM301W (Aspect ratio 16:10



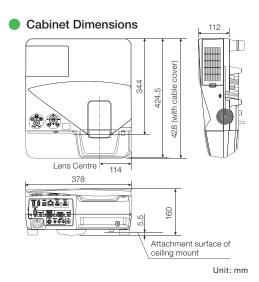
alues in the table

19.8

27.6

38.8

51.0



http://www.nec-display.com/ap/


Microsoft is a registered trademark or trademark of Microsoft Corporation in the United States and/or other countries

The terms HDMI and HDMI High-Definition Multimedia Interface, and the HDMI Logo are trademarks or registered trademarks of HDMI Licensing LLC in the United States and other countries. MHL and the MHL logo are trademarks, registered trademarks or service marks of MHL, LLC in the United States and/or other countries

Parts of the projector will become heated during operation. Use caution when picking up the projector immediately after it has been operating CRESTRON and CRESTRON ROOMVIEW are trademarks or registered trademarks of Crestron Electronics, Inc.

The projector can be unplugged during its cool down period after it is turned off.

ademark PJLink is a trademark applied for trademark right in the United States of America and other countries NaViSet is a trademark or registered trademark of NEC Display Solutions, Ltd. in Japan, the United States and other countries All other trademarks are the property of their respective owners.



Ultra short throw projector

UM351W/UM301W/UM361X/UM301X



Less shadow and glare give the presenter more space to engage with audience and enhance the experience with interactive white boards

Sales: 1300 88 11 79

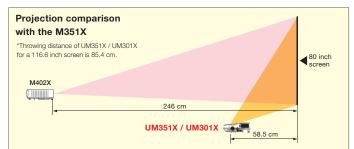
· Do not stare into the lens in use.



Enjoy great performance and flexibility, the new UM Series includes advanced features without compromising on quality.

Ultra short throw projection optimal for classrooms and meeting areas

Thanks to the ultra short throw lens, the UM361X / UM301X can project a large screen of 116.6 inches at a distance of only 85.4 cm. (the distance from screen side of projector to screen is 51.0 cm) Shadows do not easily form even when someone stands in front of the projector, making it suitable for classrooms, small meeting areas, shop windows, and a wide variety of other locations if installed on the wall or the ceiling.



A light output of 3,600 ANSI lumens*1, the highest in its category

Projects a sharp image even in bright rooms thanks to its light output of 3,600 ANSI lumens, the best performance of its category. *1:When ECO mode off is selected in UM361X

Accessory cable cover

The terminals are placed in the screen side of the projector and are protected with a cable cover. The cover keeps cables tidy.



Get Connected with a Wide Selection of Inputs and Outputs

USB display function

Using a commercially available USB cable (compatible with USB 2.0 specifications) to connect the computer with the projector allows you to send your computer screen image and sound to the projector without the need of traditional computer cables. (USB cable not supplied)

USB Viewer

The projector also has a viewer function that lets you project images (JPEG) stored on USB memory, so you can give presentations without a computer.

Optional interactive solution

This interactive unit provides extensive drawing functionality to the projector and allows characters and drawings to be projected on the screen while making a presentation, which can be saved to your computer. It is possible to mount this unit on the body of the projector, which means that it can be used not only when the projector is mounted

on a wall, but also when it is placed on a table. It can also reduce shadow and/or glare on the image for audience.

Table projection

For unique applications, projecting images onto a table, floor or



With optional table projection unit NP01T

20 W speaker helps enable effective use of a microphone

A built-in monaural speaker with powerful 20 W output provides excellent sound even in classrooms and conference rooms. This

projector also comes with a microphone input, allowing voice to be projected via the internal speaker.



Equipped with a high-performance filter to provide superior dust-proofing



LAN connection.

Examples

Advanced Networking Capabilities

Image Express Utility Lite

Using Image Express Utility Lite contained on the supplied NEC Projector CD-ROM provides wired and wireless data and audio transmission via a peer-to-peer connection or over the network.

• Wireless LAN (Infrastructure) PC with wireless PC with built-in wireless I AN card inserted X PC with wireless LAN card inserte

Wireless Image Utility

Wireless Image Utility (WIU) can send images and documents directly from your iOS or Android devices such as iPad, iPhone and Android tablet, which

enables sending real-time images recorded with the device's internal camera, web pages searched for on the device or cloud files in a file-sharing application to the projector. (Requires the optional wireless LAN module, NP05LM.)

y		100	
Ш.	0.	1	
ire age	eles Utili	ss ty	

Virtual Remote Tool

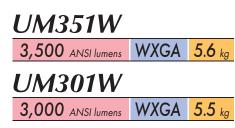
The utility software "Virtual Remote Tool" included on the accessory CD-ROM enables display of a Virtual Remote screen (or toolbar) on your computer screen. This helps you to switch the projector's power on or off and select signals from the computer cable (VGA), serial cable, or



Other Useful Features and Functions

- Powerful 20-watt speaker provides volume needed for large rooms
- Auto power on via the RGB (15-pin) or HDMI input connector when a signal is detected from a computer
- Sleep timer can be set to automatically turn off the projector at set countdown times
- Power management enables projector to automatically turn off when an incoming signal is not detected from any of the inputs
- No signal guidance for easy cable connections
- Plug and play intuitive setup and operation
- Built-in H/V keystone, pinction, and cornerstone correction
- Includes a remote with a control ID registration function, which
- allows operation of multiple projectors with a single remote control Wall Color Correction for vivid images even without a screen
- DICOM simulation
- Security bar / Kensington lock / control panel lock and password lock





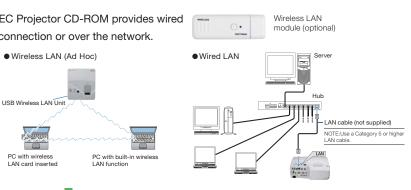


Dual HDMI inputs and MHL

Among the wide selection of inputs are dual HDMI inputs with HDCP for connecting to high-definition sources such as Blu-ray players, cable boxes, satellite receivers and personal computers. One of them supports MHL (Mobile High-definition Link), to project videos and photos on a connected smart phone or a tablet.

Variable audio-out

This function enables the remote control to be used to adjust volume of self-powered external speakers that are connected to the projector.



NaViSet Administrator 2

This software is an all-in-one remote support solution that runs from a central location and provides monitoring, asset management and control functionality of the majority of NEC display devices and Windows computers. It is ideal for multi-device installations over larger infrastructures.



Other Advanced Capabilities

- Simple access point
- PC Control Utility 4.0 for Windows
- PC Control Utility 5.0 for Mac
- Crestron RoomView[™] with emergency function
- AMX BEACON HTTP server
- PJLink
- Low power consumption (less than 0.4 W in 240 V AC stand-by mode) minimizes energy costs
- The carbon meter lets you check the amount of CO2 you reduced by using ECO mode

