





Key Features

- XGA 1024 x 768 resolution
- 10,000 ANSI lumens light output
- 2000:1 contrast ratio
- HDMI 2 inputs
- Accentualizer—advanced image processing
- HDBaseT-enabled
- Built-in dual color wheels
- Edge blending
- Geometric correction
- High dynamic contrast range (HDCR)

As part of Hitachi's Professional Series, the CP-X9110 DLP® projector is a true achievement in graphics display technology and performance. Offering the most advanced functionality with flexible installation features, Hitachi's CP-X9110 is a perfect choice for large auditoriums, conference rooms, museums, and concert or stage productions. It can provide 24/7 use as well as multi-projection capability. Plus, 10,000 ANSI lumens light output and 2000:1 contrast ratio results in a super bright display with outstanding image clarity and uniformity. Always on the cutting-edge of technology, Hitachi's CP-X9110 is an HDBaseT-enabled projector which delivers whole-home and commercial distribution of uncompressed HD multimedia content over a single CAT5e/6 cable. HDBaseT is unique in its ability to provide professional installers with a much simpler and more cost-effective way to transmit uncompressed HD video up to 328 ft. No matter how large the application environment, the CP-X9110 delivers larger-than-life performance. For added peace of mind, Hitachi's CP-X9110 is also backed by a generous warranty and our world-class service and support programs.

CP-X9110











HITACHI **Inspire the Next**

UNIQUE FEATURES

Accentualizer

Hitachi original technology makes pictures look more real by enhancing sharpness, gloss and shade to make pictures as clear as pictures on a flat-panel device. You can also adjust the effects by three levels according to your surroundings so that the colors of projected images are the actual

colors of the objects they represent.








Built-in Dual Color Wheel

Two color wheels are built in to match usage conditions. By switching the color wheel, you can achieve an image quality to match the projected image. Previously requiring the services of an expert, Hitachi unique technology allows you to switch the color wheel in about 10 seconds by the remote control without having to open the chassis to install the color wheel.





Rich Color Mode Bright Mode

Rich Color Mode: Reproduces color in levels equivalent to digital cinema. Ideal for use in museums and for viewing videos that emphasize color.

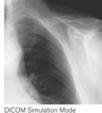
Bright Mode: Prioritizes brightness and sharpens white colors. Achieves projections with contrast and bright images, making it ideal for presentations and other situations that require the sharing of information.

DICOM® Simulation Mode

The DICOM (Digital Imaging and Communications in Medicine) Simulation Mode projects grayscale images which approximate DICOM Part 14 specifications. This mode is ideal for viewing grayscale medical images, such as X-rays, for training and educational purposes.

The projectors have a DICOM (Digital Imaging and Communications in Medicine) Simulation Mode. This mode simulates the DICOM standard, which is a standard applicable to digital communications in medicine, and is useful for displaying medical images such as X-rays. These projectors are not medical devices and are not compliant with the DICOM standard, and neither the projector nor the DICOM Simulation Mode should be

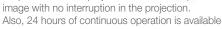




used for medical diagnosis. Comparison photos are simulations.

Dual Lamp and 24/7 Usable

Equipped with the highly reliable Dual Lamp System. If one lamp stops functioning during use, the second lamp activates and projects the



with the Alternative mode which alternates the use of the two lamps.

Edge Blending

Projectors are equipped with the Edge Blending function that achieves the seamless projection of one image using multiple projectors. The 9000 series

comes with various blending functions that meet the level users are looking for.

Instant blending: Easily perform blending processing without the use of any special equipment.





Instant Blending

Automatic Blending

Geometric Correction

Geometric correction is possible from your computer by using the specialized application. Projection is possible on spherical surfaces and surfaces with corners, as well as conventional flat screens.



HDCR (High Dynamic Contrast Range)

When average projectors are used in bright rooms, the darker colors of an image deteriorate and images become unclear. Using this function, blurred images caused by room lighting or outside light sources are corrected, and an effect similar to increasing contrast occurs. This results in clear images even in bright rooms. HDCR OFF





360° Rotation

Display rotation of 360° for creative applications and greater installation flexibility.



All specifications subject to change without notice DLP® and the DLP logo are registered trademarks of Texas Instruments.

©2013 Hitachi America, Ltd. All Rights Reserved. ©2013 Hitachi America, Ltd. All Rights Reserved.

- Actual filter life will vary by individual filter and based on environmental conditions, selected operating mode, user settings and usage. Hours of average filter life specified are not guaranteed and do not constitute part of the product warranty
 - Actual lamp life will vary by individual lamp and based on environmental conditions, selected operating mode, user settings and usage. Hours of average lamp life specified are not guaranteed and do not constitute part of the product or lamp warranty. Lamp brightness decreases over time.











Toll Free: 1.800.HITACHI • Email: dmd.info@hal.hitachi.com Web: hitachi-america.us/projectors

HITACHI Inspire the Next

STANDARD FEATURES

Center Lens Design: This feature makes it easy to align the projector with the center of the screen for faster and trouble-free setup.

Motorized Zoom, Focus and Lens Shift

Control: Allows for greater range of installation possibilities. With the motorized function you can make fine adjustments through the remote control or RS232/IP device.

Multiple Lens Options: 6 optional lenses are available: USL901, SL902, SD903X, ML904, LL905, UL906. An optional short zoom lens developed by Hitachi offers powered zoom, powered focus and adequate lens shift. This lens increases installation versatility like never before.

Perfect Fit 2: Enables the user to adjust individual corners and sides independent of one another. Perfect Fit 2 provides vertical and horizontal digital correction of either barrel or pin cushion distortions. This feature helps correct geometric and complicated distortions. Perfect Fit 2 allows the projected image to fit correctly to the screen quickly and easily.

Picture By Picture: Enables the content from two input sources to be displayed simultaneously, side by side on one screen. You can use any two sources including 2 HDMI, with both images sharing equal screen size. The feature is ideal for teleconferencing applications.

Picture In Picture: Enables you to display one image inside another image using any two sources including 2 HDMI

Status Monitor: With Hitachi's status monitor, you'll have access in real time to projector diagnostics. Status updates include configuration information, maintenance history, as well as error and alarm messaging. For even greater user convenience, the status monitor can be accessed on the rear input panel or through the Hitachi network tools software.

Wired and Wireless Switcher Solutions:

Multifunctional switcher operates in conjunction with the receiver to provide expanded source selection and switching options for connected devices. The switcher is sold as an optional accessory that can provide 1080p 30 fps wireless via WHDI for both video and audio.

Network Control, Maintenance and Security:

Embedded networking gives you the ability to manage and control multiple projectors over your LAN. Features include scheduling of events, centralized reporting, image transfer and e-mail alerts for reactive and routine maintenance.

PJMessenger: PJMessenger function allows you to send and display text messages and audio alerts on your networked projectors. It is an easy and efficient way to send announcements out to multiple units.

Wireless Presentation Compatible: Connect the projector to a a computer or your network using the optional USB wireless adapter (part number USBWL11N). The adapter supports IEEE802.11b/g and the latest 11n.

HI0239-Rev.1-10/13
All specifications subject to change without notice.
DLP® and the DLP logo are registered trademarks of Texas Instruments
©2013 Hitachi America, Ltd. All Rights Reserved.



Front View



Rear View



Top View

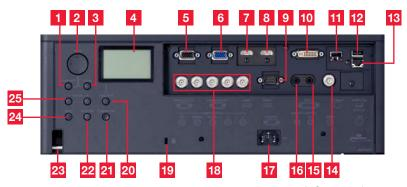


3/4 View



Right Profile

Input/Outputs



- 1. Lens Shift
- 2. Menu
- 3. Zoom
- 4. Status Monitor
- 5. Monitor Out
- 6. Computer In 1
- 7. HDMI 28. HDMI 1
- 9. RS-232C

- **10.** DVI-D
- **11.** HDBaseT **12.** USB-A
- (for wireless adapter)
- **13.** LAN
- 14. Composite Video
- 15. Remote Out
- 16. Remote In
- **17.** AC In

- 18. Computer In 2
- 19. Kensington Lock
- 20. Function
- 21. Standby / On
- 22. Shutter
- 23. Security Bar
- 24. Input
- 25. Focus +/-



DLP Technology



Closed Captioning



Crestron Integrated Partner





Hitachi Trade-Up Program





CP-X9110

Toll Free: 1.800.HITACHI • Email: dmd.info@hal.hitachi.com Web: hitachi-america.us/projectors











Accessories and Lenses				
Supplied Accessories	Remote control, power cord, computer cable, user's manual, security label, application CD, adapter cover			
Optional Accessories	USBWL11N USB wireless adapter, MS-1 wired multifunction switcher, MS-1WL wireless multifunction switcher			
Optional Lenses	6 optional lenses are available: USL901, SL902, SD903X, ML904, LL905, UL906. An optional short zoom lens developed by Hitachi offers powered zoom, powered focus and adequate lens shift. This lens increases installation versatility like never before.			
Replacement Parts				
Lamp	DT01581			
Remote Control	HL02803			
Filter	UX39621			

Projection Throw Chart

Screen Size 4:3		Throw Distance	
Diagonal	Width	Min	Max
50	40	68	102
60	48	82	123
80	64	109	164
100	80	136	205
150	120	205	307
200	160	273	410
300	240	410	615
600	480	822	1230

Throw Ratio: 1.7 - 2.5 : 1 (distance : width) Screen size and throw distance are measured in inches with standard lens SD903X.

Projection Lens Chart

Lens	Inches	Meters	
USL901	66 - 82	1.7 - 2.1	
SL902	98 - 146 2.5 - 3.7		
SD903X	136 - 205 3.5 - 5.2		
ML904	200 - 306 5.1 - 7.8		
LL905	291 - 471 7.4 - 12.0		
UL906	462 - 732 11.7 - 18.6		

Projection distances measured in inches and meters with standard lens and optional lenses when projecting onto a 100" diagonal screen.

Spe	PICTURI					
Ope	Specifications					
	Projection Technology	Single chip DLP				
	Resolution	XGA 1024 x 768	TEXAS INSTRUMEN			
a S	Light Output	10,000 ANSI lumens				
Display	Colors	16.7 million colors				
	Aspect Ratio	Native 4:3 / 14:9, 16:9 and 16:10 compatible				
	Contrast Ratio	2000 : 1 (using active IRIS)				
	Throw Ratio (distance : width)	Specification will vary depending on which len the projector.				
_	Lens Specification will vary depending on which lens is unthe projector.					
읉	Lamp Wattage	370W x 2				
Lens & Operation	Expected Lamp Life*	Approximately 2,000 hours (standard mode) 4,000 hours (Eco mode)				
∞ ∞	Expected Filter Life**	Approximately 15,000 hours				
SL	Speaker Output	N/A				
Le Le	Acoustic Noise Level	36 dB (29 dB in Eco mode)				
	Keystone	H and V: +/- 10° (Note: Input signal is XGA @ 6	OHz)			
	Computer VGA, SVGA, XGA, WXGA/WXGA+/SXGA/SXGA+/WSXGA+ UXGA/WUXGA (compressed), MAC 16*					
Ĭ.	H-Sync	31.5 kHz - 106 kHz				
Ę	V-Sync	56 Hz - 120 Hz				
npa	Composite Video	NTSC, NTSC4.43, PAL, PAL-M, -N, SECAM				
Compatibility	Component Video	480i, 480p, 576i, 720p, 1080i, 1080p				
	НДМІ	480i, 480p, 576i, 720p, 1080i, 1080p, Computer signal TMDS Clock 27 MHz - 150 MHz				
	Digital Input	HDMI x 2 (HDCP compliant), DVI-D x 1, HDBa	seT x 1			
	Computer Input 1	15-pin mini D-sub x 1				
	Computer Input 2	BNC x 5				
	Computer Monitor Output	15-pin mini D-sub x 1				
	Video Input					
	S-Video	N/A				
ors	Composite Video	BNC x 1				
Connectors	Component Video	BNC x 3 (shared with computer in 2), 15-pin D-sub shrink x 1 (shared with analog computer in 1)				
Ö	Audio Input	N/A				
	Audio Output	N/A				
	Network LAN Wired	RJ-45 port (10 base-T / 100 base-TX)				
	Network LAN Wireless	USB-A, IEEE802.11 b/g/n - optional wireless adapter required				
	USB	Type A x 1 (wireless adapter)				
	Wired Remote Control	3.5mm stereo mini jack (IN/OUT)				
	Control Terminals	9-pin D-sub x 1 (RS-232 control)				
	Power Supply	AC110-120V / AC220-240V, 50/60Hz				
nty	Power Consumption	1060W				
ıra	Operating Temperature	32°F - 113°F (0°C - 45°C)				
Wa	Dimensions (W x D x H)	21.1" x 17.2" x 6.7" (without lens) (537 x 438 x	170 mm)			
•ŏ თ	Weight	Approximately 36.9 lbs. (16.6 kg) (without lens))			
Ratings & Warranty	Approvals	UL60950-1/cUL, FCC Part 15 subpart B class A				
3at	Warranty	3 year limited parts and labor				
	,	Extended Service Contract available (additional	al cost)			

Actual lamp life will vary by individual lamp and based on environmental conditions, selected operating mode, user settings and usage. Hours of average lamp life specified are not guaranteed and do not constitute part of the product or lamp warranty. Lamp brightness decreases over time.

**Actual litter life will vary by individual litter and based on environmental conditions, selected operating mode, user settings and usage. Hours of average filter life specified are not guaranteed and do not constitute part of the product warranty.

Web: hitachi-america.us/projectors









All specifications subject to change without notice.
DLP® and the DLP logo are registered trademarks of Texas Instruments.
©2013 Hitachi America, Ltd. All Rights Reserved.